TREASURE ISLAND SAILING CENTER Launching Point for New Horizons



Diversity and Inspiration



Diversity in Sailing- Why Should We Care?

- Physical access to the water is stagnant or shrinking
- Population Growth and Housing are Competing with Marinas and Access Points
- The Country is Becoming More Diverse
- Sailing is holding its own CURRENTLY- BUT.... What happens in the NEXT Economic Downturn?
- The Oceans are Dying and We Need More STEWARDS!
- AND....

We ALL Really want to be more Inclusive!!





| To 24 years old 8 1% 0% 0 0% Decline to answer 0 0% 0% 0 0% Projected # of Participants 0% 0% 0 0% 0% African- American 63 9% 2% 945 11% Asian 190 28% 11% 2481 30% Hispanic/Latino 110 16% 4% 1401 17% Pacific Islander 1 0% 0% 1164 14% Declined to 46% 1575 19% 19% Other 49 7% 8% 660 8% Projected # of Participants 0% 46% 1575 19% Male 348 52% 35% 4054 49% Female 297 44% 38% 4061 48% | 2019 Do | emog | raphic Me | etri | ics for Sa | n Francis | co Students Only |
|--|--|----------------------|---------------------------------------|------|------------|-----------|-------------------------|
| Unduplicated 674 8375 Unduplicated # of program participants to be served 8375 5-10 years old 245 36% 30% 6704 80% 11-13 years old 236 50% 12% 1661 20% 11-13 years old 36 50% 10 0% 0% 12-17 years old 85 13% 58% 10 0% Decline to answer 0 0% 0 0% 0 0% Projected # of Participants 9% 2% 945 11% 481 30% African- American 63 9% 2% 945 11% Asian 190 28% 11% 2481 30% Hispanic/Latino 110 16% 4% 1401 17% Pacific Islander 1 0% 0% 149 2% White 98 15% 20% 1164 14% Declined to Answer(Multra 163 <t< td=""><td></td><td>S Jr F Explore</td><td>Summer Prog, Grp e, Grp Orient,</td><td>Y</td><td>'ear-round</td><td></td><td>2013 to 2019 TBC by Nov</td></t<> | | S Jr F Explore | Summer Prog, Grp e, Grp Orient, | Y | 'ear-round | | 2013 to 2019 TBC by Nov |
| of program participants to be served during the year 5-10 years old 245 36% 30% 6704 80% 11-13 years old 336 50% 12% 1661 20% 11-13 years old 85 13% 58% 10 0% 17 years old 85 13% 58% 10 0% Decline to answer 0 0% 0 0% 0 Projected # of American 63 9% 2% 945 11% Asian 190 28% 11% 2481 30% Hispanic/Latino 110 16% 4% 101 17% Pacific Islander 1 0% 0% 149 22% White 98 15% 20% 1164 14% Declined to answer(Multira 163 24% 660 8% Projected # of Participants 0% 46% 1575 19% Declined to Answer(Multira 24% 52% 35% 4064 | Unduplicated | 674 | | | | 8375 | |
| 5-10 years old 245 36% 30% 6704 80% 11-13 years old 326 50% 12% 1661 20% 14-17 years old 85 13% 58% 10 0% Decline to answer 0 0% 0 0% 0 Projected # of Participants 0 0% 0 0% Kasian 190 28% 11% 2481 30% African- American 63 9% 2% 945 11% Asian 190 28% 11% 2481 30% Hispanic/Latino 110 16% 4% 1401 17% Pacific Islander 1 0% 0% 149 2% White 98 15% 20% 1164 14% Declined to Answer(Multira 163 24% 660 8% Projected # of Participants 0% 46% 1575 19% Other 49 7% 8% 660 8% Female 297 44% 38% | of program participants to be served | | | | | | |
| 11-13 years old 336 50% 12% 1661 20% 14-17 years old 85 13% 58% 10 0% Decline to answer 0 0% 0 0% 0% Projected # of Participants 0 0% 0 0% 0% Marcian 63 9% 2% 945 11% Asian 190 28% 11% 2481 30% Hispanic/Latino 110 16% 4% 1401 17% Pacific Islander 1 0% 0% 149 2% White 98 15% 20% 1164 14% Declined to 46% 1575 19% 19% Other 49 7% 8% 660 8% Projected # of 9% 5% 15% 19% 19% Other 49 7% 8% 660 8% Projected # of 9% 5% 15% 19% Declined to 297 44% 38% 4061 | v . | 245 | 36% | | 30% | 6704 | 80% |
| 14-17 years old 85 13% 58% 10 0% 10-24 years old 8 1% 0% 0 0% Decline to answer 0 0% 0 0% 0% Projected # of Participants 0 0% 0 0% By American 63 9% 2% 945 11% African- Asian 190 28% 11% 2481 30% Hispanic/Latino 110 16% 4% 1401 17% Pacific Islander 1 0% 0% 149 2% White 98 15% 20% 1164 14% Declined to Answer(Multira 163 24% 164 14% Declined to Answer(Multira 660 8% 660 8% Projected # of Participants 0% 46% 1575 19% Male 348 52% 55% 4054 49% Female 297 44% 38% 4061 48% Declined to 0 0% 2% < | | | | | | | |
| To 24 years old 8 1% 0% 0 0% Decline to answer 0 0% 0% 0 0% Projected # of Participants by 0% 0 0% 0 0% African- American 63 9% 2% 945 11% Asian 190 28% 11% 2481 30% Hispanic/Latino 110 16% 4% 1401 17% Pacific Islander 1 0% 0% 149 2% White 98 15% 20% 1164 14% Declined to cial) 46% 1575 19% Other 49 7% 8% 660 8% Projected # of Participants 0% 35% 35% 4064 48% Female 297 44% 38% 4061 48% Declined to 2% 35% 4054 49% Declined to 0 2% 0 < | | | | | | | 0% |
| Decline to answer 0 0% 0% 0 0% Projected # of Participants Projected # of Participants 9% 0% 0% 0% Marcian 63 9% 2% 945 11% African- American 63 9% 2% 945 11% Asian 190 28% 11% 2481 30% Hispanic/Latino 110 16% 4% 1401 17% Pacific Islander 1 0% 0% 149 2% White 98 15% 20% 1164 14% Declined to Answer(Multira 163 24% 140 14% Other 49 7% 8% 660 8% Projected # of Participants 0% 1575 19% 19% Offender 348 52% 55% 4034 49% Female 297 44% 38% 4061 48% Declined to 0% | | | | | | - | 0% |
| Projected # of Participants Projected # of Participants Projected # of Participants by Marcinan 63 9% 2% 945 11% African- American 63 9% 2% 945 11% Asian 190 28% 11% 2481 30% Hispanic/Latino 110 16% 4% 1401 17% Pacific Islander 1 0% 0% 149 2% White 98 15% 20% 1164 14% Declined to Answer(Multira 163 24% 46% 1575 19% Other 49 7% 8% 660 8% 660 8% Projected # of Participants 0% 40 | Decline to | 0 | | | | | 0% |
| Recretion African- American 63 9% 2% 945 11% Asian 190 28% 11% 2481 30% Hispanic/Latino 110 16% 4% 1401 17% Pacific Islander 1 0% 0% 149 2% White 98 15% 20% 1164 14% Declined to Answer(Multira 163 24% 1575 19% Other 49 7% 8% 660 8% Projected # of 0% 55% 55% 40% 46% Female 297 44% 38% 4061 48% Transgender 0 0% 2% 0 0% | Projected # of | | | | | | |
| American 63 9% 2% 945 11% Asian 190 28% 11% 2481 30% Hispanic/Latino 110 16% 4% 1401 17% Pacific Islander 1 0% 0% 149 2% White 98 15% 20% 1164 14% Declined to | Race/Ethnicity | | | | | | |
| Hispanic/Latino 110 16% 4% 1401 17% Pacific Islander 1 0% 0% 149 2% White 98 15% 20% 1164 14% Declined to 2% 1164 14% 14% Declined to 46% 1575 19% Other 49 7% 8% 660 8% Projected # of 0% 55% 4694 49% Male 348 52% 55% 4694 49% Female 297 44% 38% 4061 48% Transgender 0 0% 2% 0 0% Declined to 5% 55% 0% 0% 0% | | 63 | | | | | 11% |
| Pacific Islander 1 0% 0% 149 2% White 98 15% 20% 1164 14% Declined to 24% 46% 1575 19% Answer(Multira 163 24% 46% 1575 19% Other 49 7% 8% 660 8% Projected # of 0% 55% 4694 49% Male 348 52% 55% 4694 49% Female 297 44% 38% 4061 48% Transgender 0 0% 2% 0 0% Declined to 0 2% 0 0% 0% | | | | | | | 30% |
| White 98 15% 20% 1164 14% Declined to | | | | | | | 17% |
| Declined to Answer(Multira 163 24% 46% 1575 19% Other 49 7% 8% 660 8% Projected # of Participants 0% 660 8% by Gender 0% 4634 49% Male 348 52% 55% 4034 Female 297 44% 38% 4061 48% Transgender 0 0% 2% 0 0% | | | | | | | 2% |
| Other 49 7% 8% 660 8% Projected # of Participants 0% 0% 660 8% by Gender 0% 55% 4634 49% Male 348 52% 55% 4634 49% Female 297 44% 38% 4061 48% Transgender 0 0% 2% 0 0% Declined to 0 0% 2% 0 0% | Declined to | 1 | | | | | |
| Projected # of Participants 0% by Gender 0% Male 348 52% 55% 4834 Female 297 44% 38% 4061 48% Transgender 0 0% 2% 0 0% | , | | | | | | |
| Male 348 52% 53% 4034 49% Female 297 44% 38% 4061 48% Transgender 0 0% 2% 0 0% Declined to 0 0% 0% 0% 0% | Projected # of Participants | 49 | | | 8% | 660 | 8% |
| Female 297 44% 38% 4061 48% Transgender 0 0% 2% 0 0% Declined to 0% | • | 348 | 52% | | | 40.34 | 49% |
| Transgender 0 0% 2% 0 0% Declined to 0 0% 0% 0% 0% | | | | | | | 48% |
| Declined to | | | | | | | 0% |
| | Declined to Answer(Multira | 29 | | | | | 3% |



| Demographic profile ^{[14][15][16]} [hide] \$ | 2010 🜩 | 2000 \$ | 1990 🜩 | 1970 🜩 | 1940 🖨 |
|---|-------------------|---------------|------------|----------------------------|-------------------|
| White | 48.5% | 49.7% | 53.6% | 71.4% | 95.0% |
| Asian | 33.3% | 30.8% | 29.1% | 13.3% | <mark>4.2%</mark> |
| Black or African American | 6.1% | 7.8% | 10.9% | 13.4% | 0.8% |
| American Indian and Alaska Native | 0.5% | 0.4% | 0.5% | 0.4% | . |
| Native Hawaiian and Other Pacific Islander | 0.4% | 0.5% | 0.5% | - | - |
| Some other race | <mark>6.6%</mark> | 6.5% | 5.9% | 1.5% | 2 |
| Two or more races | 4.7% 15.1% | 4.3% 14.1% | - 13.9% | - 11.6% ^[17] | 2 |
| Hispanic or Latino (of any race) | | | | | 2.5% |
| Non-Hispanic White | 41.9% | 43.6% | 46.6% | 60.4% ^[17] | 92.5% |

<u>Programs- Entry /Introductory / Exploratory / FREE</u>

- STEM Programs through Public Schools- 1650 Kids / Year
- One-Day Group Sails- 600+ Kids / Year
- 1-Week Group Sails- 100+ Kids / Year
- Scholarships for Kids & Volunteer Rewards Program for Adults

Consider Every Barrier (Not Your Own)- Travel, Food, Faith (days of the week), Unconscious Bias (website/publications), Welcoming / Alienating Etc. SAILING IS:

- Perceived as Expensive
- It's Complicated (lots of gear, hard to do, hard to get to, not easy)
- And let's face it, IT'S REALLY WHITE! i.e. Not inviting on its face

CREATE A **COMMUNITY** THAT IS **WELCOMING** AND **SUPORTIVE**-THE REST WILL FOLLOW!

Google - Sailing Families

dreamstime.com

Family On Board Of Sailing Yacht Stoc...

dreamstime.com





savingsailing.com





globetotting.com

Swiss family sails around the world for ...

alaskapublic.org



Family On Board Of Sailing Yacht Stock ... dreamstime.com

sailingmagazine.net



Family Learn to Sail Vacations sailschoolbahamas.com

Sailing away: how to turn dreams into ...

yachtingworld.com

express.co.uk



Group Sailing aboard the Schoon... schoonerwoodwind.com

Family Boating Stock Pictures ...

Family Sailing Summer Sails Images ...

shutterstock.com

gettyimages.com

Family Sailing Sail Stoc... alamy.com

Jean enjoyed her sailin... facebook.com

Sailing Vacation with Family in Croatia ... danielis-yachting.com



Family Sailing Sail Stock Photos ... alamy.com









zizoo.com







Nautal



American sailing dream



Japanese family sailing toget.

Amazon.com: Sailing ...

alamy.com



amazon.com

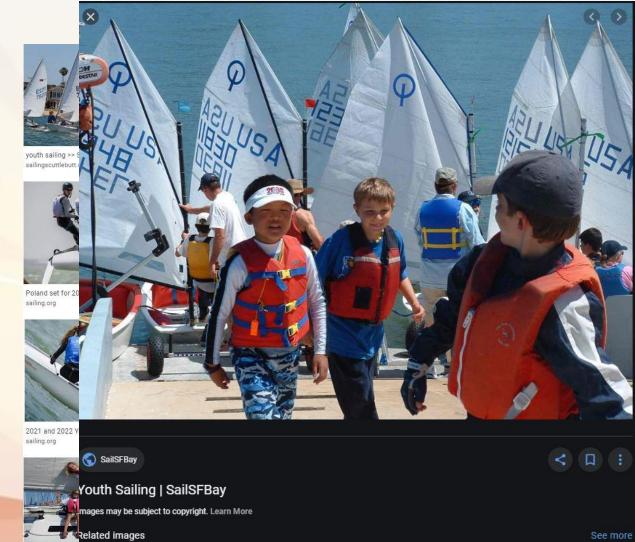








Google - Sailing Youth





ilsfbay.org





YOUTH SAILING - KING HARBOR YOUTH ... khyf.org

Youth Sailing Worlds comes to USA ... sailingscuttlebutt.com



YOUTH - RS Sailing, the world's largest ... rssailing.com



2020 U.S. Youth Championship - United ... ussailing.org









Ithaca Yacht Club - Youth Sailing Program ithacayachtclub.wildapricot.org





151

ampionship .





Related searches yacht sail cartoon sailing

Successes

Samuel Enters Summer 2018





Progresses from Beginner to Intermediate



Returns Spring 2019 Begins to Race









Siebel Sailors Program

To Promote Diversity and a Create Lifelong Passion for the Sport of Sailing

- Provides High Level Coaching
- Modern Exciting Boats
- Fills in Gaps and Creates New Pathways for Youth
- Provides Resources Most Sailing Centers Cannot Afford



CREATE VOLUME PROGRAMS and

KEEP KIDS SAILING LONGER!!

TREASURE ISLAND SAILING CENTER Launching Point for New Horizons




IT IS TIME FOR THE SOCIAL MEDIA MINUTE

Please take 60-seconds and post one takeaway, picture or thought from this session on a social media platform of your choice and tag @USSailing @(presenter) #SailingLeadership

Building a Diverse and Inclusive Community

HUDSON RIVER COMMUNITY SAILING



Ω`

Liked by navis88, lgog410 and 501,797 others

humansofny "I never thought I'd come back to New York. I have a lot of bad memories here. It can be an ugly place. My ex-husband lives here. On September 11th Lwas on the street below the second

I was intellectually convinced that sailing was not for me. I was getting older. I was out of shape. But I decided to give it a try. And I got hooked on it. I got kinda obsessed with learning to sail. I remember the first time I was out there alone. It felt amazing. I was in the middle of the Hudson, the wind was blowing, I could see the whole city, and my hand was on the tiller. It seemed like I was doing something impossible. I'm not white. I'm not male. I don't own a boat. I don't even have money. But I'm in New York City and I'm f*ing sailing."





Youth Programming



- Sail Academy is at the core of what we do. HRCS partners with 9 public schools to serve around 200 students from all over the city
- Students earn academic credit in physical education, math and science as they learn to sail, navigate, build wooden optimists, construct underwater robotics and study the marine environment.



Making Connections

- Youth racers compete against members every Tuesday evening
- Students can become junior educators assisting instructors
- Junior educators become interns that help run daily operations
- Interns can become instructors helping to teach both youth and adults






Good Intentions Are Not Enough

 Know your goal and have a plan: Think about what you are setting out to achieve and make it a part of your planning process

Be prepared to put your money where your mouth is:
 Accomplishing program objectives requires investment! Staff training, tailored programming, special offers, Etc.

Train your staff to teach more than just sailing:
 Sailing may not be what draws in new audiences to your programming, give them a reason to get involved other than nailing their tacks and gybes

Be prepared to work on multiple fronts!



Community Regattas

- Knickerbocker Sailing Associaction's annual pride regatta
- Raises Funds for HRCS's Sail Academy programming
- Long term mutually beneficial partnership has helped both organizations grow



Lessons and Membership

- Progamming that helps
 build Gender balance from
 top to bottom. Lessons and
 racing that foster an
 enviroment everyone feels
 comfortable in
- Partner with community groups that might be able to get your message out to people your looking to reach





Adaptive Sailing

- Who aren't we able to get sailing?
- ...How do we change that?
- How do we make all of our programs more accessible?



Veterans Programming

- Program objectives go beyond just sailing
- Giving our veterans a community they can depend on through membership with HRCS





HRCS's Diversity Statement

Believing that our strength as a community of educators is derived not only from our shared values, but from our collective differences, Hudson River Community Sailing is committed, in policy and in practice, to pursuing, celebrating and honoring diversity. We define diversity broadly to include race, creed, color, national origin, gender, age, disability, marital status, sexual orientation or citizenship status, life experience, physical ability or attributes, and anything else which renders one person different from another.

...Hudson River Community Sailing's commitment to diversity must also extend to the processes that govern staff hiring and promotion and the selection of Board members and officers to ensure that our community adequately reflects the rich diversity of the population that we serve. Hudson River Community Sailing's commitment to diversity must further extend to the content and character of our programming.



IT IS TIME FOR THE SOCIAL MEDIA MINUTE

Please take 60-seconds and post one takeaway, picture or thought from this session on a social media platform of your choice and tag @USSailing @(presenter) #SailingLeadership



Adaptive & Rehabilitative Sailing for People with Disabilities

- All Disabilities
 - All Ages
 - Individual & Group Sailing
 - 100% Volunteer Run
 - Non-profit status







Our Mission

Challenged Sailors San Diego provides therapeutic and recreational adaptive sailing opportunities for people with disabilities to enhance their dignity, well being, and independence.







m

Our Fleet

- Eight Martin 16 sailboats.
- One Boston Whaler chase boat.
- Participant and Companion Sailor.
- Joy stick and sheets within easy rich of the sailor.
- Comfortable seating in a bucket seat.











Lift available for transfer into and out of boat





Power Assist Unit

• Limited hand or finger use



Sip & Puff No hand or finger use.





Group sailing

Paralyzed Veterans of America (PVA San Diego Chapter)

The Braille Institute

And many more









Life Changing

Capt. Jack Sparrow - in Pirates of the Caribbean - said, "a sailboat is not just a mast or sails or a rudder; a sailboat is freedom".





For those with a disability that significantly limits their mobility on land, that statement is a reality.

"As a sailor who is deaf, I have learned that all I need are my eyes and feeling the wind to guide me." - Sue T.



"Sailing has contributed to my ever-increasing level of confidence and 'can do' attitude." - Tammy A.





Tom Lipare Dedicated CSSD Volunteer And Chase Boat Skipper

In Memory of

January 4, 2020







Phone: 619-764-1604

www.challengedsailors.org

info@challengedsailors.org

Sailing Address: 955 Harbor Island Drive San Diego, CA 92101 Dock D, West end of Sunroad Marina parking Mailing Address: PO Box 6994 San Diego, CA 92166 www.ChallengedSailors.




IT IS TIME FOR THE SOCIAL MEDIA MINUTE

Please take 60-seconds and post one takeaway, picture or thought from this session on a social media platform of your choice and tag @USSailing @(presenter) #SailingLeadership Socially Impactful Sailing Opportunity to Grow Sailing Through Different Populations Expose People to Sailing as a Therapeutic Experience -Park City Sailing-

Recreational Therapy

A systematic process that utilizes recreation to address the assessed needs to individuals..... as a means to psychological and physical health, recovery and well being.





An Empty Boat is a Lost Opportunity

- Create Connections to Mental Health Care Providers
- Establish Relationships with Programs that help others in your community
- Become a "Service Provider"
- A once a season event or a full-time program





Why DO We Sail?

- Ask Yourself
- For me SAILING = JOY





How PCSA Therapeutic Sailing Began

- Donation of 8 Elliot 6M's
- National Ability Center
- 25 Women Wounded Warrior's Sexual Harassment in the Military






Salt Lake VA

- Residential and Out-Patient
- "Safety and Psychological Impact of Sailing Adventure Therapy among Veterans with Substance Abuse Disorders" – (Journal of Complementary Therapies in Medicine
- "Mindfulness Training plus Exposure for Veterans with Psychiatric and Substance Use Disorders: A Model Intervention" – (International Journal of Environmental Research and Public Health"
- 2 short stories






11/100



BYU TV "Random Acts"

A Story of Suicide Prevention







Super Mom

A story of a mother's love and devotion



George

A man's last sail



Almost Limitless Opportunities

- Women Empowerment Programs and Camps
- Big Brother Big Sister
- Women's Shelters
- Anxiety Camp
- Diabetes Camp
- Activity Provider for Specialty Camps
- Youth at Risk Programs
- Family Intervention
- Team Building





E











Reach Out to Me: Ken Block

Ken.block@parkcitysailing.org 435-602-2707





IT IS TIME FOR THE SOCIAL MEDIA MINUTE

Please take 60-seconds and post one takeaway, picture or thought from this session on a social media platform of your choice and tag @USSailing @(presenter) #SailingLeadership

Your Opinion Matters

Please open the Sailing Leadership Forum app and complete the session survey found in the menu bar.

Thank you for attending this session